




	Total	Salaries & Wages	Related Benefits	Travel	Supplies & Expense	Equipment	Indirect Cost Recovered
Educational and general:							
Instruction							
Academic affairs	\$ 133,934	\$ 93,967	\$ 24,465	\$ 7,232	\$ 8,270	\$-	\$-
Business -							
Accounting and finance	38,549	24,384	-	2,541	11,624	-	-
Management and marketing	6,672	3,000	-	-	3,672	-	-
Total Business	45,221	27,384	· .	2,541	15,296		
Continuing education	138,752	89,402		184	49,166	. <u> </u>	
Developmental education	45,853	10,682	161	13,122	9,678	12,210	
Health and human services -							
Allied health	8,380	-	-	-	8,380	-	-
Education	111,679	68,400	14,850	6,714	20,135	1,580	-
Total health and human services	120,059	68,400	14,850	6,714	28,515	1,580	-
Interdisciplinary	36,792	23,950	-	3,305	9,537	-	
Liberal arts -							
English and humanities	74,835	63,800		2,029	9,006		-
Total liberal arts	74,835	63,800	-	2,029	9,006	-	
Natural sciences and mathematics -							
Biological sciences	59,737	-		140	47,130	12,467	-
Chemistry and phj						,	
15,410							



	Total	Salaries & Wages	Related Benefits	Travel	Supplies & Expense	Equipment	Indirect Cost Recovered
Nursing -							
School of nursing	212,795	133,719	-	-	73,232	5,844	-
Total nursing	212,795	133,719	-	-	73,232	5,844	-
Professional Studies -							
Interdisciplinary	97,968	50,237	-	36,931	4,930	5,870	-
Computing services	683,426	-	-	-	641,921	41,505	-
Media relations	5,858	5,858	-		-		-
Total professional studies	787,252	56,095	-	36,931	646,851	47,375	-
Social sciences -							
History and political science	3,759	3,759	-	-	-	-	-
Psychology	400	-	-	-	400	-	-
Total social sciences	4,1D 80 I	BDC 8fTd(Total	social sciences)TEM	C P5B453s, BDC 0	Tc 0 Tw 81MCIrMC	Td(-)TEMC P MCI	ID 47BDC 480t91



 Total	Salaries & Wages	Related Benefits	Travel	Supplies & Expense	Equipment	Indirect Cost Recovered



	Total	Salaries & Wages	Related Benefits	Travel	Supplies & Expense	Equipment	Indirect Cost Recovered
Management information system	3,049	3,049	-	-		-	
Office of the chancellor	319,147	208,956	-	350	109,841	-	-
Staff incentive	80,990	7,701	-	14,717	49,066	9,506	
Total institutional support	411,709	228,229	<u> </u>	15,067	158,907	9,506	<u> </u>
Operation and maintenance of plant-							
Building operations	151,059	<u> </u>			151,059		
Total operation and maintenance of plant	151,059			. <u> </u>	151,059		
Scholarships and fellowships	13,587,472	<u> </u>		. <u> </u>	13,573,792		13,680
Educational and general expenditures	18,559,737	1,851,438	192,646	122,120	15,813,228	481,627	98,678
Total educational and general expenditures	18,559,737	1,851,438	192,646	122,120	15,813,228	481,627	98,678
Auxiliary enterprises							
Expenditures	4,258,302	1,825,937	81,679	252,781	2,013,859	84,046	-
Mandatory transfers -							
Principal and interest	307,802	-	-	-	307,802	-	-
Nonmandatory transfers -							
Depreciation expense	36,500		-	-	36,500	-	-
Total auxiliary enterprises	4,602,604	1,825,937	81,679	252,781	2,358,161	84,046	
Total expenditures and transfers	\$ 23,162,341	\$ 3,677,375	\$ 274,325	\$ 374,901	<u> </u>	\$ 565,673	\$ 98,678