
	NEW MONTHLY COUNT	CONT MONTHLY COUNT	TOTAL NEW MONTHLY ACTIVITY	TOTAL CONT MONTHLY ACTIVITY	TOTAL NEW YEAR TO DATE ACTIVITY	TOTAL CONT YEAR TO DATE ACTIVITY
SPONSORS:						
Federal_Agency	18	20	9,020,081	11,779,433	61,361,989	22,720,804
For_Profit_Organization	7	2	1,087,574	45,440	3,022,073	902,946
Fo264389 <u>2S</u> p6asor						
					1,157,441	300,000
Non-Louisiana_State_Agency	0	0	0	0	100,000	0
Non-Profit_Organization	12	3	446,864	526,228	3,482,640	2,213,008
Private_University-Not_For_Profit	2	1	186,063	97,272	557,076	698,754
Public_University-Louisiana	12	1	535,713	5,000	1,412,779	5,000
Public_University-Non-Louisiana	4	2	693,253	248,358	1,885,322	2,352,055
State_Agency	54	5	9,430,641	3,430,038	26,813,398	13,505,029
TOTAL	120		•	,		

SPONSORS: Federal_Agency	NEW MONTHLY COUNT	CONT MONTHLY COUNT	TOTAL NEW MONTHLY ACTIVITY	TOTAL CONT MONTHLY ACTIVITY	TOTAL NEW YEAR TO DATE ACTIVITY	TOTAL CONT YEAR TO DATE ACTIVITY
Architect of the Capitol	0	0	0	0	2,635	0
Federal Bureau of Investigation	0	1	0	1,035,000	7,488,076	1,035,000
NASA-Goddard Space Flight Center 03	1	1	172,935	760,000	520,953	1,464,800
NASA-Johnson Space Center	0	1	0	22,493	10,000	22,493
NIH-National Cancer Institute	0	0	0	0	193,191	299,237
NIH-National Heart, Lung, & Blood Institute	0	1	0	369,456	370,000	369,456
NIH-National Institute of Allergy and Infectious Diseases	0					-



SPONSORS: Federal_Agency	NEW MONTHLY COUNT	CONT MONTHLY COUNT	TOTAL NEW MONTHLY ACTIVITY	TOTAL CONT MONTHLY ACTIVITY	TOTAL NEW YEAR TO DATE ACTIVITY	TOTAL CONT YEAR TO DATE ACTIVITY
Vietnam Education Foundation (VEF)	0	0	0	0	60,360	0
TOTAL	18	20	9,020,081	11,779,433	61,361,989	22,720,804

SPONSORS: For_Profit_Organization	NEW MONTHLY COUNT	CONT MONTHLY COUNT	TOTAL NEW MONTHLY ACTIVITY	TOTAL CONT MONTHLY ACTIVITY	TOTAL NEW YEAR TO DATE ACTIVITY	TOTAL CONT YEAR TO DATE ACTIVITY
Agrilectric Research Company	0	0	0	0	3,500	0
Albemarle Corporation 02	1	0	1,072	0	1,072	0
Ames Laboratory	0	0	0	0	74,000	0
Argonne National Laboratory	0	0	0	0	30,875	0
Bayer CropScience LP 05	0	0	0	0	4,350	0
Boehringer Ingelheim Vetmedia, Inc. (BIVI)	0	0	0	0	40,000	0
Chalmette Refining, LLC	0	0	0	0	35,000	0
Clarkson Aerospace Corporation	0	1	0	25,000	0	121,063
Computer Security Group	0	0	0	0	9,450	2,000 0
Consortium for Downhole Water Sink Technology Initiative	0	0	0	0	0	25,000
Critical Infrastructure Mapping, LLC	0	0	0	0	65,000	0
Cubic Global Defense, Inc. 02	1	1	251,160	20,440	251,160	20,440
Cynthia York	1	0	600	0	600	0
D Net Technology, LLC	0	0	0	0	30,000	0
Dow Chemical Company	0	0	0	0	0	50,000
Earth Search, Inc.	0	0	0	0	2,000	0

Endeavor Power Technologies4968.64 138.24 0.4.08 0.48 re B*668.64 138.8 118.08 0.96 20.16 re B*B*BT /TT2 10 Tf 362.4 123.84 Td

MONTHLY REPORT OF NEW SPONSORED AGREEMENTS



SPONSORS: For_Profit_Organization	NEW MONTHLY COUNT	CONT MONTHLY COUNT	TOTAL NEW MONTHLY ACTIVITY	TOTAL CONT MONTHLY ACTIVITY	TOTAL NEW YEAR TO DATE ACTIVITY	TOTAL CONT YEAR TO DATE ACTIVITY
Valve Performance Clearing (VPC) Consortium	1	0	30,000	0	45,000	0
Waste Management of Louisiana, LLC	0	0	0	0	10,000	0
TOTAL	7	2	1,087,574	45,440	3,022,073	902,946

SPONSORS: Foreign_Sponsor	NEW MONTHLY COUNT	CONT MONTHLY COUNT	TOTAL NEW MONTHLY ACTIVITY	TOTAL CONT MONTHLY ACTIVITY	TOTAL NEW YEAR TO DATE ACTIVITY	TOTAL CONT YEAR TO DATE ACTIVITY
Cambridge Equine Hospital	0	0	0	0	65,861	0
Embassy of the Federal Republic of Germany	0	0	0	0	5,500	0
European Climate Foundation	1	0	65,500	0	65,500	0
Fulbright Kommission	0	0	0	0	68,805	0
Gyeongsang National University	1	0	35,236	0	35,236	10,525
Monash University 01	0	0	0	0	0	2,249

Monash University | 02

SPONSORS: Local_Government_Agency	NEW MONTHLY COUNT	CONT MONTHLY COUNT	TOTAL NEW MONTHLY ACTIVITY	TOTAL CONT MONTHLY ACTIVITY	TOTAL NEW YEAR TO	


SPONSORS: Non-Louisiana_State_Agency	NEW MONTHLY COUNT	CONT MONTHLY COUNT	TOTAL NEW MONTHLY ACTIVITY	TOTAL CONT MONTHLY ACTIVITY	TOTAL CONT

SPONSORS: Non-Profit_Organization	NEW MONTHLY COUNT	CONT MONTHLY COUNT	TOTAL NEW MONTHLY ACTIVITY	TOTAL CONT MONTHLY ACTIVITY	TOTAL NEW YEAR TO DATE ACTIVITY	TOTAL CONT YEAR TO DATE ACTIVITY
Partners of the Americas Foundation (Partners)	0	0	0	0	24,987	0
Policy Institute for the Children of Louisiana	0	0	0	0	25,250	0
RAND Corporation	0	0	0	0	0	325,663
RTI International	0	0	0	0	8,482	0
School Board of Osceola County, Florida	0	0	0	0	0	23,528
Silicon Valley Community Foundation	0	0	0	0	3,200	0
Simons Foundation	0	0	0	0	14,000	0
Smithsonian Astrophysical Observatory	0	0	0	0	31,889	0
Society of Petroleum Engineers	0	0	0	0	1,800	0
Southeast Energy Efficiency Alliance	0	0	0	0	9,160	0
Southeastern Universities Research Association 02	0	0	0	0	0	52,900
Southern States Energy Board	1	0	19,833	0	54,828	29,935
Space Telescope Science Institute	1	0	23,625	0	23,625	0
St. Christopher's Addiction Wellness Center (STC)	1	0	53,100	0	53,100	0
The Jackson Laboratory	0	0	0	0	0	151,672
US Civilian Research & Development Foundation (CRDF) 01	0	0	0	0	80,989	0
US Highbush Blueberry Council 02	0	0	0	0	110,672	0
University Presbyterian Church	0	0	0	0	1,750	0
Victoria County Public Health Department	1	0	2,644	0	2,644	0
W. M. Keck Foundation 02	0	0	0	0	250,000	0
Water Institute of the Gulf	0	0	0	0	10,000	0

(Continued)

SPONSORS: Non-Profit_Organization	NEW MONTHLY COUNT	CONT MONTHLY COUNT	TOTAL NEW MONTHLY ACTIVITY	TOTAL CONT MONTHLY ACTIVITY	TOTAL NEW YEAR TO DATE ACTIVITY	TOTAL CONT YEAR TO DATE ACTIVITY
Zoological Society of San Diego DBA San Diego Zoo Global	0	0	0	0	31,000	0
TOTAL	12	3	446,864	526,228	3,482,640	2,213,008


SPONSORS: Private_University-Not_For_Profit	NEW MONTHLY COUNT	CONT MONTHLY COUNT	TOTAL NEW MONTHLY ACTIVITY	TOTAL CONT MONTHLY ACTIVITY	TOTAL NEW YEAR TO DATE ACTIVITY	TOTAL CONT YEAR TO DATE ACTIVITY
California Institute of Technology-Jet Propulsion Lab	0	0	0	0	7,200	0
California Institute of Technology-Ligo Laboratory 02	1	0	140,770	0	140,770	0
Columbia University	0	0	0	0	0	115,107
Columbia University 01	0	0	0	0	52,920	0
Drexel University	0	0	0	0	4,984	0
Nova Southeastern University 01	1	0	45,293	0	45,293	0
Stevens Institute of Technology 01	0	0	0	0	0	150,000
Tulane University Health Sciences Center 01	0	0	0	0	165	0
Tulane University 02	0	0	0	0	86,358	0
Tulane University 03	0	0	0	0	0	100,607
Tulane University 06	0	0	0	0	0	206,037
Tulane University 07	0	1	0	97,272	97,861	97,272
Tulane University 09	0	0	0	0	74,000	0
Tulane University 10	0	0	0	0	47,525	0
Xavier University of Louisiana	0	0	0	0	0	29,731
TOTAL	2	1	186,063	97,272	557,076	698,754



SPONSORS: Public_University-Non-Louisiana	NEW MONTHLY COUNT	CONT MONTHLY COUNT	TOTAL NEW MONTHLY ACTIVITY	TOTAL CONT MONTHLY ACTIVITY	TOTAL NEW YEAR TO DATE ACTIVITY	TOTAL CONT YEAR TO DATE ACTIVITY
College of William & Mary	0	0	0	0	0	47,880
Florida International University 01	0	0	0	0	0	59,999
Florida International University 02	0	0	0	0	120,859	0
Michigan State University 03	0	0	0	0	0	160,006
Michigan State University 04	0	0	0	0	0	61,000
Mississippi State University 01	0	0	0	0	117,208	0
Norfolk State University	0	0	0	0	50,000	0
Ohio State University 02	0	1	0	180,000	134,597	180,000
Texas A & M University 01	0	0	0	0	74,996	0
Texas A & M University-Corpus Christi 01	0	0	0	0	14,113	0
Texas A&M Engineering Experiment Station 01	0	0	0	0	12,000	0
Texas Tech University 02	0	0	0	0	61,416	59,258
The Board of Regents of the University System of Georgia by and on behalf of Georgia Institute of Technology	0	0	0	0	14,000	31,602
The Board of Regents of the University of Georgia, by and on behalf of the University of Georgia 02	0	0	0	0	19,326	0
University of Arkansas 02	1	0	185,000	0	185,000	0
University of California-Irvine	1	0	104,240	0	104,240	0
University of Central Florida 03	0	0	0	0	5,000	0
University of Colorado at Boulder	0	0	0	0	0	93,047
University of Illinois at Urbana-Champaign 01	0		·		•	•

SPONSORS: Public_University-Non-Louisiana	NEW MONTHLY COUNT	CONT MONTHLY COUNT	TOTAL NEW MONTHLY ACTIVITY	TOTAL CONT MONTHLY ACTIVITY	TOTAL NEW YEAR TO DATE ACTIVITY	TOTAL CONT YEAR TO DATE ACTIVITY
University of Massachusetts at Amherst	0	0	0	0	70,999	0
University of Michigan	0	0	0	0	0	17,027
University of Michigan 01	0	0	0	0	58,186	0
OUniversity of Minnesota 01	0	0	0	0	40,000	0

RS: State_Agency	NEW MONTHLY COUNT	CONT MONTHLY COUNT	TOTAL NEW MONTHLY ACTIVITY	TOTAL CONT MONTHLY ACTIVITY	TOTAL NEW YEAR TO DATE ACTIVITY	TOTAL CONT YEAR TO DATE ACTIVITY
s	0	0	0	0	22,050	0
ion Authority (CPRA) 04	2	0	268,941	0	283,141	300,000
	8	2	586,384	1,382,590	1,174,384	5,203,411
	2	0	38,500	0	183,070	3,865,242
	14	0	1,264,511	0	1,264,511	804,933
	0	0	0	0	1,436,000	0
	0	0	0	0	90,000	0
NCLB	0	0	0	0	148,253	0
College System 01	0	0	0	0	135,755	0
y Services-Children's Trust Fund 02	1	0	19,999	0	31,999	0
n & Tourism 03	0	0	0	0	10,000	0
n & Tourism 04	0	0	0	0	10,000	0
n & Tourism-Volunteer LA	0	0	0	0	9,000	0
ment	0	1	0 19.46,63% aptof00	.96 10 Tf955,n6e818*	A6 145.92 3270.8	34 0.48 8 955,668 1 9.48 m
ชา เตรเ 923 27.84 0.48 518.16 0.48 re B* 3	28.ducComm0r	B7 BT /TT201	0 T 0.26 92 406.	08 Td (8)Tj ET 3 9).16 11, 6 02.42,247 8 .4	8 re B* 395.040126.
ment 05	1	0	157,000	0		1



SPONSORS: State_Agency	NEW MONTHLY COUNT	CONT MONTHLY COUNT	TOTAL NEW MONTHLY ACTIVITY	TOTAL CONT MONTHLY ACTIVITY	TOTAL NEW YEAR TO DATE ACTIVITY	TOTAL CONT YEAR TO DATE ACTIVITY
LA Dept of Wildlife & Fisheries 34	1	0	1,249,168	0	1,249,168	0
LA Division of Administration-OTS Office of Technology Services 01	0	0	0	0	124,000	0
LA Division of Administration-Office of Community Development 02	1	0	668,838	0	668,838	0
LA Homeland Security & Emergency Preparedness 04	1	0	1,101,248	0	1,101,248	0
LA Homeland Security & Emergency Preparedness 06	0	0	0	0	15,000	0
LA Transportation Research Center	1	0	199,947	0	10,718,696	197,671
LA Workforce Commission 01	2	0	869,499	0	2,622,411	0
LA Workforce Commission 02	0	0	0	0	9,936	0
LUMCON 01	0	0	0	0	0	108,506
LUMCON 03	4	0	109,786	0	109,786	0
LUMCON 04	0	1	0	1,921,765	0	1,921,765
LUMCON 06	0	0	0	0	3,002	0
Office of the Secretary of State of Louisiana	0	0	0	0	94,119	1,800
Port of New Orleans	0	0	0	0	34,913	0
TOTAL	54	5	9,430,641	3,400,638		•