	NEW MONTHLY COUNT	CONT MONTHLY COUNT	TOTAL NEW MONTHLY ACTIVITY	TOTAL CONT MONTHLY ACTIVITY	TOTAL NEW YEAR TO DATE ACTIVITY	TOTAL CONT YEAR TO DATE ACTIVITY
			318,520	845,223	3,650,687	1,917,554
Foreign_Sponsor	0					
Private_University-Not_For_Profit	1	1	60,000	89,883	341,264	849,077
Public_University-Louisiana	11	1	457,403	28,382	2,366,283	174,472
Public_University-Non-Louisiana	4	2	275,141	55,820	3,384,587	1,972,604
State_Agency	44	7	2,047,319	1,771,600	17,639,892	7,555,775
TOTAL	105	34				



$\overline{}$		


SPONSORS: Federal_Agency	NEW MONTHLY COUNT	CONT MONTHLY COUNT	TOTAL NEW MONTHLY ACTIVITY	TOTAL CONT MONTHLY ACTIVITY	TOTAL NEW YEAR TO DATE ACTIVITY	TOTAL CONT YEAR TO DATE ACTIVITY
Social Security Administration-Office of the Inspector General	0	0	0	0	204,426	543,950
US Army - Army Contracting Command - APG - RTP	0	0	0	0	53,860	211,383
US Army - Army Contracting Command - APG - RTP 02	0	0	0	0	15,000	0
US Army - Army Contracting Command - APG - RTP 03	1	0	7,500	0	122,500	0
LIC Army Corps of Engineers EDDC	0	0	0	0	0	50,000
TOS Department of Agriculture-APTIS (0)	0	0	0	0	120,693	0
US Department of Agriculture-APHIS 06	0	0	0	0	100	0
US Department of Agriculture-APHIS 07	0	0	0	0	1,500	0
US Department of Agriculture-Forest Service 01	0	0	0	0	21,750	0
US Department of Agniculture NOFA 807	0	0	0	0	179,116	0
US Department of Commerce	2	0	63,785	0	254,285	0
US Department of Commerce-NOAA 05	0	1	0	755,588		
	0	0	0	0		
US Department of Commerce-NOAA 1 02	0	0	0	0		0

SPONSORS: Federal_Agency	NEW MONTHLY COUNT	CONT MONTHLY COUNT	TOTAL NEW MONTHLY ACTIVITY	TOTAL CONT MONTHLY ACTIVITY	TOTAL NEW YEAR TO DATE ACTIVITY	TOTAL CONT YEAR TO DATE ACTIVITY
US Department of Energy (DOE)	1	0	295,675	0	896,263	2,406,919
US Department of Health & Human Services-Food & Drug Administration	0	0	0	0	75,000	0
US Department of Health & Human Services-HRSA	0	0	0	0	480,000	0
US Department of Health & Human Services-National Hansen's Disease Programs	0	0	0	0	381,272	0
US Department of Health & Human Services-SAMHSA	0	0	0	0	0	190,394
US Department of Homeland Security-Federal Emergency Management Agency-FEMA 01	0	0	0	0	20,000	0
US Department of Homeland Security-Federal Emergency Management Agency-FEMA 02	0	0	0	0	22,000,000	0
US Department of Homeland Security-Office of Inspector General	0	0	0	0	0	436,146
US Department of Interior-BOEM 04	0	0	0	0	-16,041	0
US Department of Interior-BOEM 05	0	1	0	180,157	304,856	476,247
US Department of Interior-BOEM 06	0	0	0	0	0	77,669
US Department of Interior-BOEM 07	0	0	0	0	0	68,682
US Department of Interior-BSEE	0	0	0	0	148,416	0
US Department of Interior-National Park Service 04	0	0	0	0	39,993	0
US Department of Interior-USGS 03	0	0	0	0	88,922	77,414
US Department of Interior-USGS 04	0	0	0	0	99,000	0
US Department of Justice-Criminal Division	0	1	0	113,631	0	829,977

SPONSORS: Federal_Agency	NEW MONTHLY COUNT	CONT MONTHLY COUNT	TOTAL NEW MONTHLY ACTIVITY	TOTAL CONT MONTHLY ACTIVITY	TOTAL NEW YEAR TO DATE ACTIVITY	TOTAL CONT YEAR TO DATE ACTIVITY
US Department of Transportation-Office of the Assistant Secretary for Research and Technology (OST-R)	7	1	534,455	2,605,200	1,005,060	2,605,200
US Navy 01	1	0	149,950	0	149,950	0
US Navy 02	0	0	0	0	230,101	0
US Nuclear Regulatory Commission 01	0	0	0	0	0	178,914
US Small Business Administration 03	0	0	0	0	125,000	0
04A##48B#4JB7E&B3d&E670E&D48#8#2006##335E6JD 3369681 B 11267,15810 T 7344324,719,	- 5 ()5 8256335 73 34₄	10) 825651680 4 8	₿ 7006 ₫ \$15843 3 6	96096 B 442947 20 09	6321W 0	28,000
TOTAL	24	17	4,719,515		•	-

SPONSORS: For_Profit_Organization	NEW MONTHLY COUNT	CONT MONTHLY COUNT	TOTAL NEW MONTHLY ACTIVITY	TOTAL CONT MONTHLY ACTIVITY	TOTAL NEW YEAR TO DATE ACTIVITY	TOTAL CONT YEAR

SPONSORS: For_Profit_Organization	NEW MONTHLY COUNT	CONT MONTHLY COUNT	TOTAL NEW MONTHLY ACTIVITY	TOTAL CONT MONTHLY ACTIVITY	TOTAL NEW YEAR TO DATE ACTIVITY	TOTAL CONT YEAR TO DATE ACTIVITY
Sparkhound	0	0	0	0	212,678	0
Springer Publishing Company	0	0	0	0	12,600	12,600
Stephenson Technologies Corporation (STC) 01	0	1	0	61,644	284,653	61,644
Sto Corp	0	0	0	0	15,000	0
Syncom Space Services (S3)	0	1	0	750,000	0	1,350,000
T. Baker Smith LLC	0	0	0	0	20,000	0
Technology Engineers	1	0	9,924	0	9,924	0
The Baton Rouge Clinic (AMC)	1	0	46,840	0	46,840	0
Trabus Technologies	0	0	0	0	67,612	0
Valve Performance Clearing (VPC) Consortium	0	0	0	0	60,000	15,000
Waste Management National Services, Inc.	0	0	0	0	55,000	0
nMeta	0	0	0	0	23,760	0
TOTAL	8	5	318,520	845,223	3,650,687	1,917,554



SPONSORS: Local_Government_Agency	NEW MONTHLY COUNT	CONT MONTHLY COUNT	TOTAL NEW MONTHLY ACTIVITY	TOTAL CONT MONTHLY ACTIVITY	TOTAL NEW YEAR

ONSORS: Local_Government_Agency

NEW MONTHLY MONNTHLY

MONTHLY




SPONSORS: Non-Profit_Organization	NEW	

SPONSORS: Non-Profit_Organization	NEW MONTHLY COUNT	CONT MONTHLY COUNT	TOTAL NEW MONTHLY ACTIVITY	TOTAL CONT MONTHLY ACTIVITY	TOTAL NEW YEAR TO DATE ACTIVITY	TOTAL CONT YEAR TO DATE ACTIVITY
National Action Council for Minorities In Engineering (NACME)	0	0	0	0	30,000	0
National Coalition Against Prescription Drug Abuse (NCAPDA)	1	0	6,750	0	6,750	0
National Lubricating Grease Institute (NLGI)	0	0	0	0	49,990	0
Oak Ridge Associated Universities	0	0	0	0	800	0
Oak Ridge Associated Universities 01	0	0	0	0	5,000	0
Omohundro Institute of Early American History and Culture	0	0	0	0	3,264	0
Our Lady of the Lake Physician Group, LLC 01	0	0	0	0	0	91,975
Our Lady of the Lake Physician Group, LLC 02	0	0	0	0	11,063	


SPONSORS: Non-Profit_Organization	NEW MONTHLY COUNT	CONT MONTHLY COUNT	TOTAL NEW MONTHLY ACTIVITY	TOTAL CONT MONTHLY ACTIVITY	TOTAL NEW YEAR TO DATE ACTIVITY	TOTAL CONT YEAR TO DATE ACTIVITY
The Bridge Center for Hope	0	0	0	0	10,000	0
The Humane Society of the United States 01	0	0	0	0	0	100,000
The Society of Woman Geographers (SWG)	0	0	0	0	11,000	0
US Civilian Research & Development Foundation (CRDF)	0	0	0	0	0	-155,801
US Civilian Research & Development Foundation (CRDF) 01	0	0	0	0	65,802	0
US Highbush Blueberry Council 02	1	0	188,000	0	188,000	0
UT-Battelle, LLC 01	0	0	0	0	193,070	0
University Presbyterian Church	0	00	·)			

SPONSORS: Private_University-Not_For_Profit			



SPONSORS: Public_University-Non-Louisiana	NEW MONTHLY COUNT	CONT MONTHLY COUNT	TOTAL NEW MONTHLY ACTIVITY	TOTAL CONT MONTHLY ACTIVITY	TOTAL





SPONSORS: State_Agency	NEW MONTHLY

SPONSORS: State_Agency	COUNT	CONT MONTHLY COUNT	TOTAL NEW MONTHLY ACTIVITY	TOTAL CONT MONTHLY ACTIVITY	TOTAL NEW YEAR TO DATE ACTIVITY	TOTAL CONT YEAR TO DATE ACTIVITY
LA Housing Corporation 01	0	0	0	0	749,839	